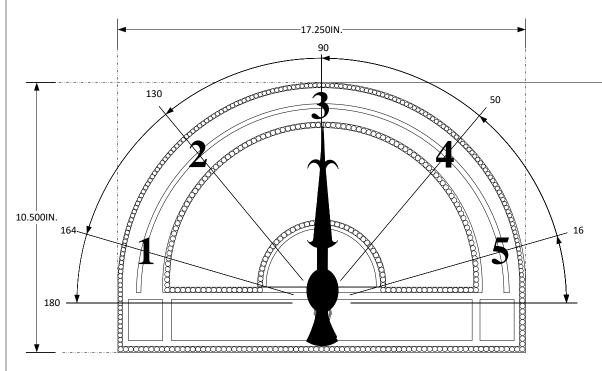
SAMPLE DIAL INDICATOR DRAWINGS FOR REFERENCE ONLY



ITEM: FM9001-DIAL-1-180-5 CLASSIC ANTIQUE DIAL INDICATOR PLATE WITH ARROW AND FLOOR MARKINGS -**ELECTRONICS PROVIDED - BEAD** STYLE WITH BACK PLATE: **BOTTOM PAGE 147**

SIGNAL VOLTAGE: SPECIFY **DISTANCE BETWEEN FLOORS**

4-5 (10' - 4 1/8") 3-4 (10' - 4 1/8")

2-3 (10' - 4 1/8") 1-2 (10' - 4")

QUANTITY REQUIRED: 1

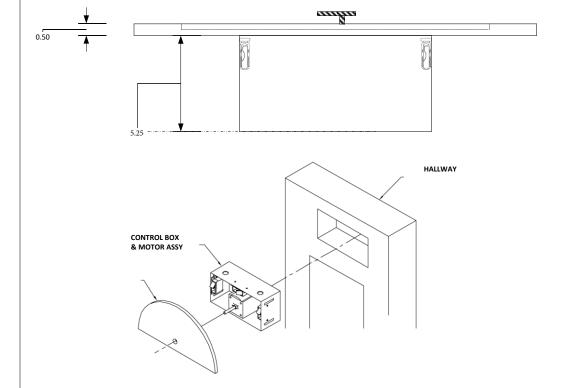
SPEED OF TRAVEL: 150 FPM



PHOTO BELOW SHOWN **AS SAMPLE ONLY**

OIL RUBBED BRONZE **CASTING FINISH SHOWN** WITH GOLD FLOOR **MARKINGS AND ARROW**

CLIENT MUST PICK CASTING FINISH COLOR ON PAGE 2 BEFORE **SENDING BACK FINALS**



Fixture Voltage

☐ Floor Markings

required.

Enclosure Size (especially depth)

Switch (For Freight Elevators)

Please Revise & Resubmit

Customer Check List:(Please check boxes below and sign)

Run Stop Key Switch (For Passenger Elevators) or Push/Pull Stop

effect in your area? Need a special key number?)

No Changes Required Release For Production

Fire Fighters Service Engraving & Key Switch Number (What code is in

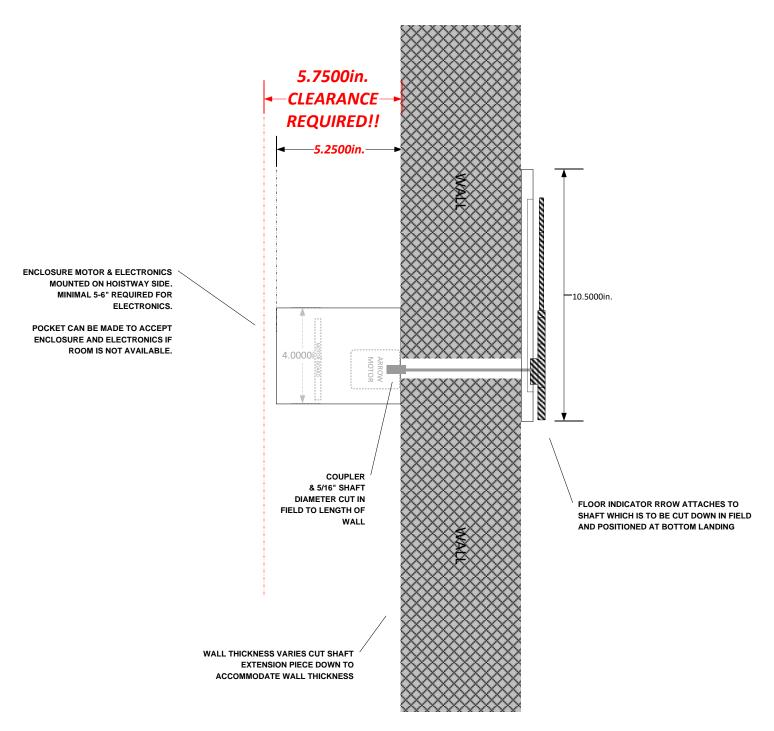
NOTE: CUSTOMER TO CONFIRM VOLTAGE TO LEFT & SIGNING BELOW. IF LEFT BLANK, JOB IS CONSIDERED 110VAC **NOT REQUIRED** OUT FOR APPROVAL 05/13/21 06/09/21

	NOT REQUIRED
	C.J. Anderson & Company
	4751 N. Olcott Avenue
На	rwood Heights, IL 60706-4605
	Phone: 1-800-CJA-1910
	Fax: 1-708-867-5467
Iı	nternet: www.cjanderson.com
Е	-mail: sales@cjanderson.com

C.J. ANDERSON & COMPANY- Quality Since 1910					
		CUSTOMER			MATERIAL USED
SAMPLE					CAST YELLOW BRASS CUSTOM LOBBY FIRE CONTROL PANEL AND STYLE NO.5 CLASSIC CALL HALL STATIONS - FACE PLATE WITH NEMA 1 ENCLOSURE - FACEPLATE ENGRAVI & FILLED VX BRASS BUTTONS
SIZE	VOLTAGE	JOB NAME		REV	FULL FILENAME

☐ Verify Elevator Number, Capacity, along with any additional engraving ORIGINAL A REVISION B REVISION 06/09/21 S:\FIXTURE DRAWINGS\FM9001 - DIAL INDICATOR **NOT REQUIRED** REVISION MOUNTING OPTIONS 180.VSD 06/10/21 00/00/00 APPROVED DRAWING NUMBER SCALE 1/4:1 SHEET 1 OF 3 FM9001 06/10/2021 DRAWN BY: T.SYBERT

MOUNTING OPTION #2 - CONTROL BOX AND MOTOR MOUNT INSIDE THE SHAFT - REV. D - FOR EXISTING DIAL INDICATORS



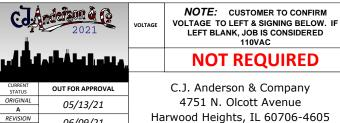
MOUNTING CONTROL BOX

PLEASE NOTE A MINIMUM OF 5.75" IS REQUIRED BETWEEN ANY MOVING PIECE OF THE ELEVATOR AND THE CONTROL BOX IN ORDER TO MOUNT THE CONTROL BOX ON THE INSIDE OF THE ELEVATOR SHAFT.



SIDE VIEW

,		
	Customer Check List:(Please check Fixture Voltage	boxes below and sign)
	☐ Enclosure Size (especially depth)	
	Fire Fighters Service Engraving & effect in your area? Need a special	Key Switch Number (What code is in
	Floor Markings	rkey number:)
	Run Stop Key Switch (For Passeng Switch (For Freight Elevators)	er Elevators) or Push/Pull Stop
	Verify Elevator Number, Capacity, required.	along with any additional engraving
	Please Revise & Resubmit	
ı. 2.4in. 4in. 8in.	☐ No Changes Required Release For	Production
	Signed By:	Date:



06/09/21

06/09/21

06/10/21

00/00/00

DRAWN BY: T.SYBERT

REVISION

REVISION

APPROVED

4751 N. Olcott Avenue Harwood Heights, IL 60706-4605 Phone: 1-800-CJA-1910 Fax: 1-708-867-5467 Internet: www.cjanderson.com E-mail: sales@cjanderson.com

C.J. ANDERSON & COMPANY- Quality Since 1910

						•	
CUSTOMER					MATERIAL USED		
SAMPLE					CAST YELLOW BRASS CUS CONTROL PANEL AND STY CALL HALL STATIONS - FA NEMA 1 ENCLOSURE - FA & FILLED VX BRASS BUTT	'LE NO.5 CLASSIC ACE PLATE WITH CEPLATE ENGRAVED	
SIZE	VOLTAGE		JOB NAME		REV	FULL FILENAME	
Α	NOT REQUIRED		TBD		D	S:\FIXTURE DRAWINGS\FM MOUNTING OPTI	
CALE	1/4:1	DATE 06/10/2021	SHEET	2 OF 3		DRAWING NUMBER	FM9001

*MOUNTING OPTION #1 – CONTROL BOX AND MOTOR MOUNT IN OUTSIDE WALL IN HALLWAY – REV. D

_10.5000in. FLOOR INDICATOR RROW ATTACHES TO SHAFT WHICH IS TO BE CUT DOWN IN FIELD AND POSITIONED AT BOTTOM LANDING

MOUNTING CONTROL BOX

IN HALLWAY OVER ELEVATOR ENTRANCE



BACK PLATE REQUIRED FOR THIS MOUNTING OPTION

06/10/2021

SIDE VIEW

Customer Check List:(Please check boxes below and sign) Fixture Voltage Enclosure Size (especially depth) Fire Fighters Service Engraving & Key Switch Number (What code is in effect in your area? Need a special key number?) Run Stop Key Switch (For Passenger Elevators) or Push/Pull Stop Switch (For Freight Elevators) ☐ Verify Elevator Number, Capacity, along with any additional engraving Please Revise & Resubmit No Changes Required Release For Production

ENCLOSURE MOTOR & ELECTRONICS MOUNTED ON HOISTWAY SIDE. MINIMAL 5-6" REQUIRED FOR

POCKET CAN BE MADE TO ACCEPT **ENCLOSURE AND ELECTRONICS IF** ROOM IS NOT AVAILABLE.

WALL THICKNESS VARIES CUT SHAFT EXTENSION PIECE DOWN TO ACCOMMODATE WALL THICKNESS

ELECTRONICS.

CJAnderson & Q			VOLTAGE	NOTE: CUSTOMER TO CONFIRM VOLTAGE TO LEFT & SIGNING BELOW. I LEFT BLANK, JOB IS CONSIDERED 110VAC			
				NOT REQUIRED			
	CURRENT STATUS	OUT FOR APPROVAL		C.J. Anderson & Company			
	ORIGINAL	05/13/21	4751 N. Olcott Avenue				
	Α	03/13/21	Harwood Heights, IL 60706-4605				
	REVISION	06/09/21					
	В	00/03/21		Dhamar 1 000 CIA 1010			

06/09/21

06/10/21

00/00/00

DRAWN BY: T.SYBERT

APPROVED

Phone: 1-800-CJA-1910 Fax: 1-708-867-5467 Internet: www.cjanderson.com E-mail: sales@cjanderson.com

SCALE

1/4:1

C.J. ANDERSON & COMPANY- Quality Since 1910 CUSTOMER MATERIAL USED TK ELEVATOR COMPANY CAST YELLOW BRASS CUSTOM LOBBY FIRE 1965 GILLESPIE WAY - SUITE 101 CONTROL PANEL AND STYLE NO.5 CLASSIC CALL HALL STATIONS - FACE PLATE WITH NEMA 1 ENCLOSURE - FACEPLATE ENGRAVED & FILLED VX BRASS BUTTONS EL CAJON, CA 92020 SIZE VOLTAGE JOB NAME FULL FILENAME S:\FIXTURE DRAWINGS\FM9001 - DIAL INDICATOR Α **NOT REQUIRED** TERRANCE LOFTS - SAN DIEGO CA

3 OF 3

MOUNTING OPTIONS 180.VSD

211771

DRAWING NUMBER